ELECTROSTATICS AND XEROGRAPHY

R. Zallen

pp. 682-684 in Paul Tipler's textbook *Physics for Scientists and Engineers* (Worth Publishers, New York, 1991).

Electrostatics and Xerography

Richard Zallen

Virginia Polytechnic Institute and State University

There are many important and beneficial technological applications that could be included in a discussion of uses of electrostatic phenomena. For example, a powerful air-pollution preventer is the electrostatic precipitator, which years ago made life livable near cement mills and ore-processing plants and which is currently credited with extracting better than 99 percent of the ash and dust from the gases about to issue from chimneys of coal-burning power plants. The basic idea of this very effective antipollution technique is shown in Figure 1. The outer wall of a vertical metal duct is grounded, while a wire running down the center of the duct is kept at a very large negative voltage. In this concentric geometry, a very nonuniform electric field is set up, with lines of force directed radially inward toward the negative wire electrode. Close to the wire the field attains enormous values, large enough to

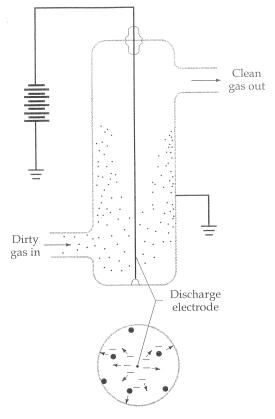



Figure 1 Schematic diagram of the use of a corona discharge in an electrostatic precipitator.




Richard Zallen received his education at Madison H.S. in Brooklyn, Rensselaer (B.S.), and Harvard (Ph.D.). He was elected a fellow of the American Physical Society in 1976. Before joining Virginia

Tech in 1983, he worked for seventeen years at the Xerox Research Laboratories in Rochester, New York, which of course is where he learned about "Electrostatics and Xerography." He is married and has two children.

Throughout his career as a physicist, Professor Zallen has been involved with experimental studies of the interaction of light with solids such as semiconductors, molecular crystals, and amorphous solids. Most recently, he has been working on sol-gel systems and ion-bombarded semiconductors.

Professor Zallen is probably best known for his book *The Physics of Amorphous Solids*, Wiley, New York, 1983. produce an electrical breakdown of air, and the normally placid mixture of neutral gas molecules is replaced by a turmoil of free electrons and positive ions. The electrons from this corona discharge are driven outward from the wire by the electric field. Most of them quickly become attached to oxygen molecules to produce negative O_2^- ions, which are also accelerated outward. As this stream of ions passes across the hot waste gas rising in the duct, small particles carried by the gas become charged by capturing ions and are pulled by the field to the outer wall. If the noxious particles are solid, they are periodically shaken down off the duct into a hopper; if they are liquid, the residue simply runs down the wall and is collected below.

Beside electrostatic precipitation, other technological examples include electrocoating with spray paints and the electrostatic separation of granular mixtures used for the removal of rock particles from minerals, garlic seeds from wheat, even rodent excreta from rice. However, the application that is the main focus of this essay is xerography, the most widely used form of electrostatic imaging, or electrophotography. This is the most familiar use of



Electrostatic precipitators are housed in the gray box-like structures at the base of these smokestacks.

electrostatics in terms of the number of people who have occasion to use plain-paper copying machines in offices, libraries, and schools, and it also provides a fine example of a process utilizing a sequence of distinct electrostatic events.

The xerographic process was invented in 1937 by Chester Carlson. The term xerography, literally "dry writing," was actually adopted a bit later to emphasize the distinction from wet chemical processes. Carlson's innovative concept did not find early acceptance, and a practical realization of his idea became available only after a small company (in a famous entrepreneurial success story) risked its future in its intensive efforts to develop the process.

Four of the main steps involved in xerography are illustrated in Figure 2. In the interest of clarity the process has been oversimplified, and several subtleties (as well as gaps in our understanding) have been suppressed. Electrostatic imaging takes place on a large thin plate of a photoconducting material supported by a grounded metal backing. A photoconductor is a solid that is a good insulator in the dark but becomes capable of conducting electric current when exposed to light. In the dark, a

uniform electrostatic charge is laid down on the surface of the photoconductor. This charging step (Figure 2a) is accomplished by means of a positive corona discharge surrounding a fine wire held at about +5000 V. This corona (a miniature version of, and opposite in sign to, the intense precipitator corona of Figure 1) is passed over the photoconductor surface, spraying positive ions onto it and charging it to a potential of the order of +1000 V. Since charge is free to flow within the grounded metal backing, an equal and opposite induced charge develops at the metal-photoconductor interface. In the dark the photoconductor contains no mobile charge, and the large potential difference persists across this dielectric layer, which is only 0.005 cm thick.

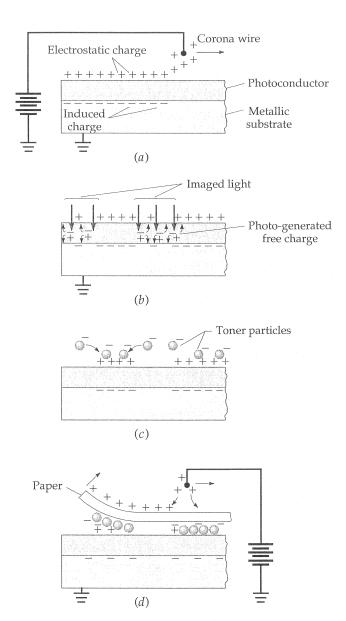
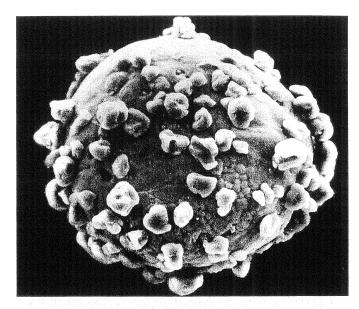


Figure 2 Steps in the xerographic process: (*a*) charging, (*b*) exposure, (*c*) development, and (*d*) transfer.

The photoconductor plate is next exposed to light in the form of an image reflected from the document being copied. What happens now is indicated in Figure 2b. Where light strikes the photoconductor, light quanta (photons) are absorbed, and pairs of mobile charges are created. photogenerated pair consists of a negative charge (an electron) and a positive charge (a hole; crudely, a missing electron). Photogeneration of this free charge depends not only on the photoconductor used and on the wavelength and intensity of the incident light but also on the electric field present. This large field (1000 V/0.005 cm = 2×10^5 V/cm = $2 \times 10^7 \text{ V/m}$) helps to pull apart the mutually attracting electron-hole pairs so that they are free to move separately. The electrons then move under the influence of the field to the surface, where they neutralize positive charges, while the holes move to the photoconductor-substrate interface and neutralize negative charges there. Where intense light strikes the photoconductor, the charging step is totally undone; where weak light strikes it, the charge is partially reduced; and where no light strikes it, the original electrostatic charge remains on the surface. The critical task of converting an optical image into an electrostatic image, which is now recorded on the plate, has been completed. This latent image consists of an electrostatic potential distribution that replicates the light and dark pattern of the original document.

To develop the electrostatic image, fine negatively charged pigmented particles are brought into contact with the plate. These *toner particles* are attracted to positively charged surface regions, as shown in Figure 2*c*, and a visible image appears. The toner is then transferred (Figure 2*d*) to a sheet of paper that has been positively charged in order to attract the particles. Brief heating of the paper fuses the toner to it and produces a permanent photocopy ready for use.

Finally, to prepare the photoconductor plate for a repetition of the process, any toner particles remaining on its surface are mechanically cleaned off,



Toner particles, electrostatically attracted to a larger carrier particle.

and the residual electrostatic image is erased, that is, discharged, by flooding with light. The photoconductor is now ready for a new cycle, starting with the charging step. In high-speed duplicators, the photoconductor layer is often in the form of a moving continuous drum or belt, around the perimeter of which are located stations for performing the various functions of Figure 2. The speed of xerographic printing technology is presently on the order of a few copies per second.*

^{*}For further information on electrostatics in xerography, consult J. H. Dessauer and H. E. Clark (eds.), *Xerography and Related Processes*, Focal Press, New York, 1965, and R. M. Schaffert, *Electrophotography*, rev. ed., Focal Press, New York, 1973. Other applications of electrostatics are discussed in A. D. Moore, *Scientific American*, March 1972.